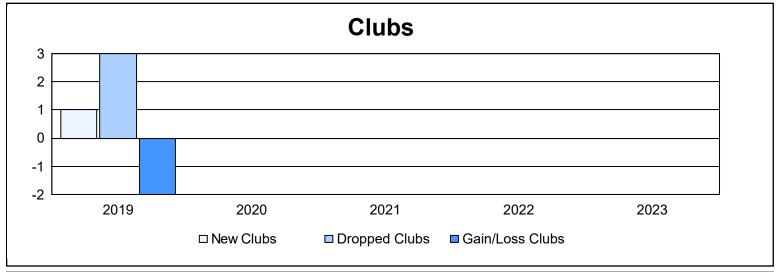
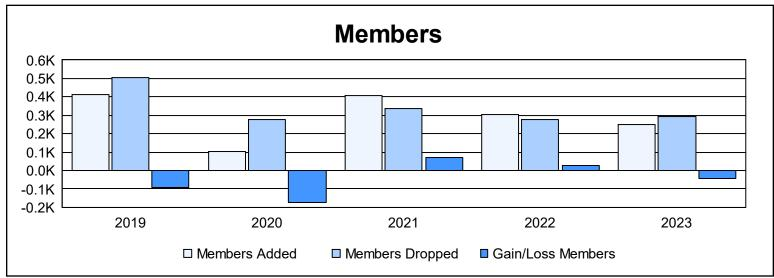
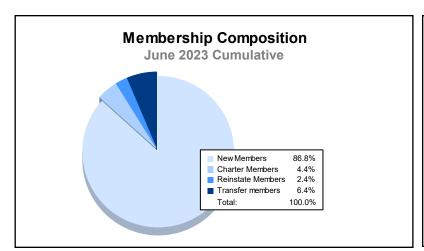
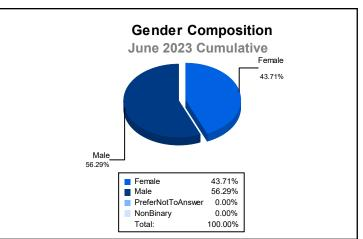
District 390 As of June 2023 Cumulative

Year	New Clubs	Dropped Clubs	Gain/ Loss Clubs	New Members	Charter Members	Reinstate Members	Transfer Members	Total Member Added	Total Members Dropped	Gain/ Loss Members
2018-2019	1	3	-2	311	68	18	18	415	505	-90
2019-2020	0	0	0	4	30	40	31	105	277	-172
2020-2021	0	0	0	358	12	6	29	405	334	71
2021-2022	0	0	0	277	12	4	10	303	277	26
2022-2023	0	0	0	217	11	6	16	250	292	-42
Average	0	1	0	233	27	15	21	296	337	-41









MBR0065 Page 2 of 2 1/12/2024 9:43:59AM